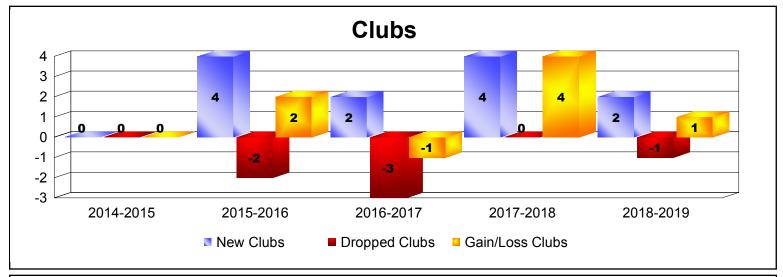
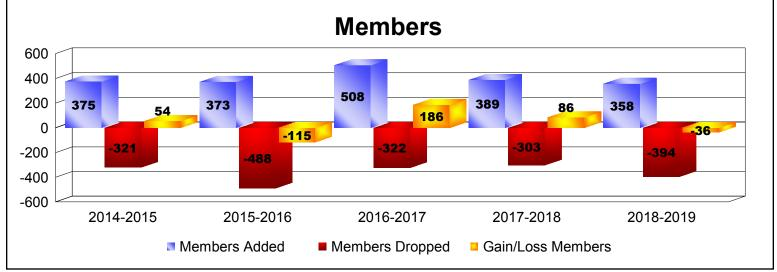
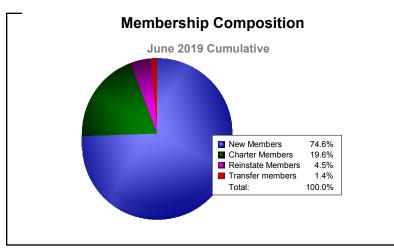
District 320 C

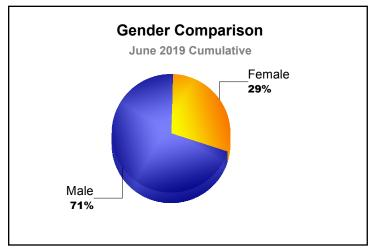
As of June 2019 Cumulative

| Year | New Clubs | Dropped Clubs | Gain/ Loss Clubs | New Members | Charter Members | Reinstate Members | Transfer Members | Total Member Added | Total Members Dropped | Gain/ Loss Members |
|-----------|--------------|------------------|------------------------|----------------|--------------------|----------------------|---------------------|--------------------------|-----------------------------|--------------------------|
| 2014-2015 | 0 | 0 | 0 | 316 | 9 | 42 | 8 | 375 | -321 | 54 |
| 2015-2016 | 4 | -2 | 2 | 261 | 97 | 11 | 4 | 373 | -488 | -115 |
| 2016-2017 | 2 | -3 | -1 | 355 | 65 | 85 | 3 | 508 | -322 | 186 |
| 2017-2018 | 4 | 0 | 4 | 269 | 97 | 18 | 5 | 389 | -303 | 86 |
| 2018-2019 | 2 | -1 | 1 | 267 | 70 | 16 | 5 | 358 | -394 | -36 |
| Average | 2 | -1 | 1 | 294 | 68 | 34 | 5 | 401 | -366 | 35 |









MBR0065 Page 1 of 1 10/3/2019 3:10:31PM